

REGISTRY OF CORPORATE AFFAIRS

see page 1

**BANKING AND FIDUCIARY SERVICES** 

see page 3

**INVESTMENT BUSINESS** 

see page 5

INSOLVENCY SERVICES AND INSURANCE

see page 6

LEGAL AND ENFORCEMENT

see page 7

ONGOING SUPERVISION AND ON-SITE INSPECTIONS

see page 9

TRADE MARKS

see page 10

# STATISTICAL BULLETIN

Q4 2017

**VOL. 49 / DEC. 2017** 

This is the forty-ninth volume of the BVI Financial Services Commission's Quarterly Statistical Bulletin. It provides important statistics, information and analysis on financial services activities for the fourth quarter of 2017. The FSC's Statistical Bulletin is one mechanism by which the FSC communicates the progress made within several different sectors of our industry.

#### **Registry of Corporate Affairs**

#### Incorporations and Registrations

Company Formation Figures	<b>Qtr 4</b> 2017	<b>Qtr 3</b> 2017	<b>Qtr 4</b> 2016	Cumulative as at 31 Dec 2017**
*Company Incorporations	8,538	7,639	7,780	389,459
Private Trust Companies	32	24	37	1,089
Limited Partnership	27	23	17	812

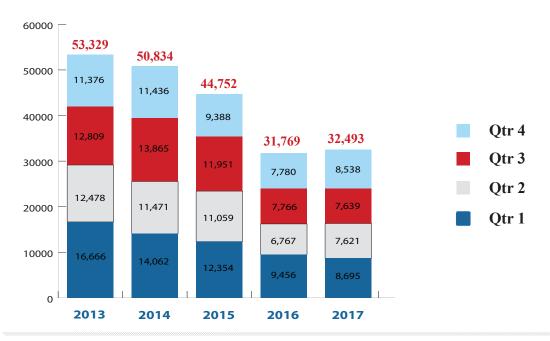
<sup>\*</sup>Company Incorporations include new BCs, private trust companies, foreign companies and continuations

<sup>\*\*</sup>This figure is a cumulative total of all active BCs

<sup>&</sup>lt;sup>1</sup> BCs on the register include all companies that do not have a struck off status.

# Registry of Corporate Affairs (Cont'd)

## BVI Business Company Incorporations (2013-2017)



Quarter 4 2017	Post Incorporations Transactions (by volume)			
Registration of Register of Members or Directors	36,186	Change of Company Name	596	
Name Reservation (10 Days)	30,842	Notice of Change of Registered Office Address	536	
Request for Certificate of Good Standing	14,431	Request for Special Certificate	529	
Filing Notice of Completion of Liquidation	4,196	Notice of Change in Number of Shares	461	
Notice of Change of Registered Agent	4,028	Variation of a Registered Charge	311	
Filing of Notice of Appointment of Liquidator	3,916	Notice of Election to Disapply Part IV Transitional Provisions	239	
Request for Certifications (BC)	2,892	Notice of Continuation out of the Virgin Islands (Discontinuation)	184	
Application for Registration of Charge	2,677	Notice of Filing of Restated M&A	118	
Registered Agent Intent to Resign	2,066	Name Reservation Extension	72	
Notice of Resignation of Registered Agent	1,490	Discharge of Registered Charge filed under IBC Act	59	
Notice of Satisfaction or Release of Charge	1,234	Name Reservation (90 Days)	47	
Amendments to M&As	1,050	Request for Certificate of Automatic Re-registration	1	

# **Banking and Fiduciary Services**

## Licences Issued

Banking and Fiduciary Services	<b>Qtr 4</b> 2017	<b>Qtr 3</b> 2017	<b>Qtr 4</b> 2016	**Licensees as at 31 Dec 2017
Banks:				
General Banking	0	0	0	6
Restricted Class I Banking	0	0	0	2
Financing and Money Services:				
Money Services	0	0	0	2
Financing Business	0	0	0	2
Fiduciary Services:				
Class I Trust	0	0	0	64
Class II Trust	0	0	0	28
Class III Trust	0	0	0	17
Restricted Class II Trust	0	0	1	57
Restricted Class III Trust	0	0	0	0
Company Management	0	0	0	18
Authorised Custodian	0	0	0	10
Total Licences Issued by Quarter	0	0	1	
Total Banking and Fiduciary Entities Currently Licensed as at 31 Dec 2017				206

<sup>\*\*</sup>These figures reflect new licenses granted and licenses: renewed, surrendered and not renewed.

Banking and Fiduciary Services Post Licensing Transactions	Quarter 4 2017	Total 2017
Appointment of Directors	25	63
Appointment of Senior Officers	20	44
Change in Authorised Agent	4	22
Compliance Officer Exemption	1	6
Change in Undertaking	4	15
Change in Shareholding /Ownership	2	29
Change involving Subsidiaries and Representative Office	1	10
Change in Principal Office	5	5
Change in Auditor	1	4

## **Investment Business**

#### Licences Granted

New Licences Granted	<b>Qtr 4</b> 2017	<b>Qtr 3</b> 2017	<b>Qtr 4</b> 2016	Cumulative as at 31 Dec 2017**
Investment Business Licences	2	1***	0	426
Authorised Representatives	1	0	0	51
Approved Investment Managers	14	14	8	193
Mutual Funds (by type)				
Professional	12	3	12	1,007
Private	2	2	0	340
Public	0	0	0	48
Foreign	0	0	0	6
Incubator	7	4	2	41
Approved	9	2	4	57
Total Funds Registered /Recognised	30	11	18	1,499

<sup>\*</sup> These figures represent new licensee per quarter \*\* The figures indicate active companies

<sup>\*\*\*</sup> The figures is amended from the previous bulletin

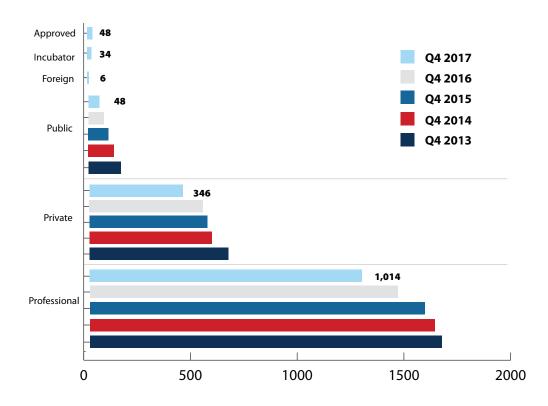
Mutual Funds Incorporated or Re-registered as SPC		r <b>4</b> 17		r <b>3</b> 17		<b>r 4</b> 16	Cumulative as at 31 Dec 2017**
	Inc.	Reg.	Inc.	Reg.	Inc.	Reg.	
Professional Mutual Funds	1	0	0	0	1	0	100
Private Mutual Funds	0	0	0	0	0	0	30
Public Mutual Funds	0	0	0	0	0	0	6
Incubator Funds	0	0	0	0	N/A	N/A	0
Approved Funds	0	0	0	0	N/A	N/A	0
Total	1	0	0	0	1	0	136

Inc. - Incorporated Reg. - Re-registered

<sup>\*\*</sup> The figures indicate active companies

## **Investment Business (Cont'd)**

## Active Mutual Funds (Cumulative) Q4 2013 - Q4 2017

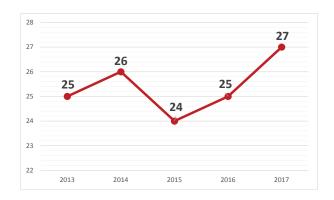


# **Insolvency Services**

#### Licensed Insolvency Practitioners as at 31 December 2017

No. of Insolvency Practitioners (IP)	<b>Qtr 4</b> 2017	<b>Qtr 3</b> 2017	<b>Qtr 4</b> 2016
Insolvency Practitioners (Full Licence)	27	*27	25
Insolvency Practitioners (Restricted Licence)	0	0	0
Total No. of Insolvency Practitioners	27	27	25

#### Licensed Insolvency Practitioners 2013- 2017



#### **Insurance**

#### Licensed Insurers and Functionaries as at 31 December 2017

Insurance	<b>Qtr 4</b> 2017	<b>Qtr 3</b> 2017	<b>Qtr 4</b> 2016	Cumulative as at 31 Dec 2017
Insurers				
Captives	0	0	0	111
Domestic	0	0	0	40
Functionaries				
Intermediaries: Agents	0	0	0	15
Intermediaries: Brokers	0	0	0	4
Managers	0	0	0	11
Loss Adjusters	0	0	0	3
Total	0	0	0	184

<sup>\*</sup> Update to previously reported figure

#### Insurance (Cont'd)

Insurance Post Licensing Transactions	Quarter 4 2017	Total 2017
Approval of Appointment of Insurance Manager	2	6
Change in Shareholder/Company	5	7
Approval in Liquidation and Liquidator	1	2
Notification of Licensee's Issue of Non-Significant Interest	1	1
Approval/Change of Auditor	1	6
Cancellation of Licence- Insurers	5	31
Approval for Creation of New Segregated Portfolio	1	1
Distribution of Dividend	2	3
Exemption from Preparing and Submitting Audited Financial Statements	1	7

# **International Cooperation: Inquiries and Requests**

International Cooperation Matters	<b>Qtr 4</b> 2017	<b>Qtr 3</b> 2017	<b>Qtr 4</b> 2016	Total 2017
International Cooperation				
*Formal Incoming Requests	18	49	34	110
**Informal Incoming Requests	0	1	9	8
*Formal Outgoing Requests	2	1	17	16
**Informal Outgoing Request	0	0	0	0
***Enforcement Matters	62	153	89	531

<sup>\*</sup>Requires the disclosure of non-public information \*\*Requires the disclosure of public information

<sup>\*\*\*</sup>Indicates the number of Matters brought before the Enforcement Committee

## **Enforcement Matters**

2017	Oct	Nov	Dec	Total 2017
No. of Enforcement Cases Before EC	23	19	20	382
Enforcement Actions*				
Administrative Penalty (Notice of Imposed Penalty or Fine)	-	-	-	17
Advisory Warning	-	-	-	1
Appointment of Administrator	-	-	-	0
Appointment of an Internal Reviewer	-	-	-	1
Appointment of Liquidator	-	-	-	1
Issuance of a Directive	-	-	-	27
Noted for Information	2	3	3	65
Public Statement	5	1	1	14
Referral to Director of Public Prosecutions	-	-	-	0
Referral to Enforcement	-	-	1	1
Cease and Desist Orders	3	-	1	6
Revoke or Cancel Certificate or Licence	-	-	-	63
Warning Letter	-	2	-	6
Total Enforcement Actions Listed	10	6	6	202

<sup>\*</sup>Each case before the Enforcement Committee may result in more than one enforcement action.

# **Ongoing Supervision**

<b>Ongoing Supervision</b> Matters Referred to LSC	Quarter 4 2017*	Total 2017
Banking, Insolvency and Fiduciary Services**	111	409
Investment Business	50	277
Insurance	19	234
Registry	0	0
Registry	0	0

<sup>\*</sup>Figures include a series of approvals, refusals and cancellations reviewed by the Licensing and Supervisory Committee

# **Onsite Inspections**

Number of Onsite Inspections*	<b>Qtr 4</b> 2017	<b>Qtr 3</b> 2017	<b>Qtr 4</b> 2016	Total 2017
Banking and Fiduciary Services: Banks	0	0	0	1
Banking and Fiduciary Services: Trust Companies	0	2	1	13
Banking and Fiduciary Services: Money Services	0	0	1	1
Insurance Licensees	0	0	4	0
Insolvency Practitioners	0	0	5	0
Investment Business Licensees	0	0	2	2
Authorised Custodian	0	0	0	0
Total	0	2	13	15

<sup>\*</sup> Figures represent concluded inspections, i.e. inspections for which the close-out Meetings have been held.

<sup>\*\*</sup>The Insolvency Division merged with the Banking and Fiduciary Services Division in February 2016.

# **Trade Marks**

## Number of Trade Marks Agents Registered in 2017

Qtr 4	Туре	Total No. of Trade Marks Agent		
	Individual	Legal Person	Partnership	
October	0	0	0	-
November	0	0	0	-
December	0	0	0	-
<b>Cumulative Total</b>	11	6	5	22

#### **Trade Marks Transactions**

Transactions	Q4 2017	Total 2017
New Applications (TM1)	36	213
Notice of Withdrawl (TM8)	0	4
Renewal Requests (TM11)	68	249
Restoration Requests (TM11)	15	62
Surrender Notices (TM12)	0	3
Application to Register Registrable Transaction other than license (TM13)	25	89
Change of Name/Address/ Service or Agent Requests (TM19)	85	370
Request for copy of Extract (TM20)	1	8
Search Requests (TM21)	18	128
Total	248	1,126